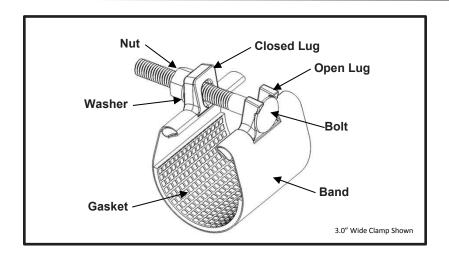
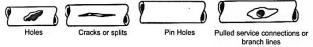


# SPECIFICATION REDI-CLAMP<sup>®</sup> MODEL 245

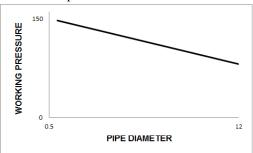


# **APPLICATIONS**

- Typical Uses
  - Repair leaks due to punctures, splits, or holes
  - Examples:



- Standard Pipe Sizes
  - 0.5" to 12" nominal
- Standard Widths
  - 3.0", 6.0", 9.0", 12.0"
- Type of Pipe
  - Carbon Steel, Stainless Steel, PVC, Copper
- Working Pressure
  - Up to 150 psi depending on type of pipe, type of repair, pipe diameter, service conditions, and installation workmanship





# SPECIFICATION REDI-CLAMP<sup>®</sup> MODEL 245

### **MATERIALS**

### Band

- Type 304 Stainless Steel per ASTM A240
- Band Thickness: 24 gauge thick for clamps 2.88" diameter and smaller
   22 gauge thick for clamps 3.00" diameter and larger
- Formed to pipe O.D. and secured to lug body
- Double band supplied on nominal pipe sizes 10" and larger

### Lug

- Cast using Ductile Iron 65-45-12 per ASTM A536
- Flexi-Coat® fusion bonded epoxy finish
- Designed for drop in replaceable bolts
- One open loop lug and one closed loop lug. The bolts do not have to be removed to install clamp, preventing
  lost hardware
- Remaining opening(s) have closed-closed loop lugs securing clamp sections together for ease of installation
- Precision cast with contoured surface to equalize clamping pressures around the pipe

### Gasket

- Nitrile (Buna-N) per ASTM D2000
- Gasket Thickness: 0.125"
- Certified to NSF/ANSI 61-G & 372
- Compounded to resist water, oil, natural gas, acids, alkalies, most (aliphatic) hydrocarbon fluids., and many other chemicals
- Temperature range: -20°F to +180°F
- Finely gridded surface conform to irregularities on the pipe surface and provide superior sealing on rough or pitted areas
- Gasket spans approximately 180° of the clamp diameter and is positioned to provide superior sealing at the point of leak

### Bolt

- Material: 0.5" 1.5" nominal pipe size = Carbon Steel SAE J249 GR2 2.0" – 12.0" nominal pipe size = Carbon Steel SAE J249 GR5
- Fe/Zn coated per ASTM F1941-10
- Size: 0.5" 1.5" nominal pipe size = 3/8"-16UNC x 3.00" long, Round Head Square Neck 2.0" 5.0" nominal pipe size = 7/16"-14UNC x 4.00" long, Round Head Square Neck 6.0"-12.0" nominal pipe size = 7/16"-14UNC x 5.00" long, Round Head Square Neck
- Rolled threads for improved physical characteristics, greater thread accuracy, and smooth surface finish
- Drop in replaceable bolts

### Nut

- Carbon Steel per ASTM A307
- Fe/Zn coated per ASTM F1941-10
- Size: 0.5" 1.5" nominal pipe size = 3/8"-16UNC Heavy Hex 2.0" 12.0" nominal pipe size = 7/16"-14UNC Heavy Hex

### Washer

- Carbon Steel per ASTM A108
- Fe/Zn coated per ASTM F1941-10
- Size: 7/16" Type A Plain



# **SPECIFICATION REDI-CLAMP® MODEL 245**

### **LISTINGS**

Certified to NSF/ANSI 61-G & 372

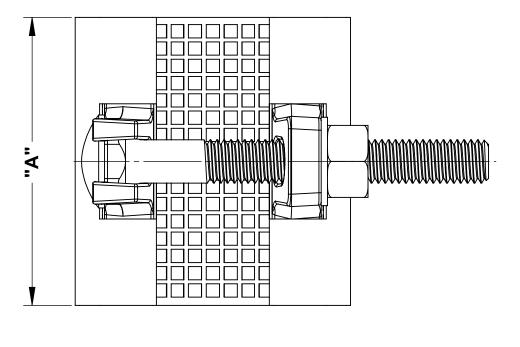
### **OPTIONS**

- Type 316 Stainless Steel band
- Type 304 Stainless Steel hardware with fluoropolymer coated nuts to prevent galling
- Type 316 Stainless Steel hardware with fluoropolymer coated nuts to prevent galling
- Alternative gasket material (e.g. Viton, EPDM, etc.)
- 0.25" thick gasket
- Lug to lug gasket span

# **NOTES**

- This product **does not** restrain the pipe from pulling out of the fitting
- Clamp may be used for most water and gas applications with the exception of gas plastic pipe repair. It is suitable for restoring shape and marking crimped polyethylene gas service lines.
- Redi-Clamp<sup>®</sup> is a registered trademark of Smith-Blair Inc.
- These product specifications were correct at the time of publication and are subject to change without notice
- See the Smith-Blair<sup>®</sup> web site for part numbers and ordering information See the Smith-Blair<sup>®</sup> web site for warranty information
- See the Smith-Blair® web site for corrosion warnings

30 Globe Ave, Texarkana, AR 71854 Ph: 870-773-5127 • Fax: 870-773-5212 Toll-Free Numbers: Ph: 800-643-9705 • Fax: 800-648-6792



1.50 MAX

# CERTIFIED TO NSF/ANSI 61-G & 372

| DATE                           | DATE                                    | DATE <b>5/27/15</b>                            |               |             |           |
|--------------------------------|-----------------------------------------|------------------------------------------------|---------------|-------------|-----------|
|                                |                                         | CHD                                            | TION          | ₽®          | Ŕ         |
| APP'D                          | CK'D                                    | DRN                                            | CA            | Ψ           | - 24      |
| NOTES:<br>REMOVE BURRS         | DO NOT SCALE DWG.                       | SCALE: N/A                                     | SPECIFICATION | REDI-CLAMP® | MODEL 245 |
| IOLEKANCES U.N.O.<br>.XX= ±.03 | .AAA= ±.013<br>FRACTIONS=<br>ANGLES=±1° | MACH. FIN=<br>ALL DIMENSIONS<br>ARE IN INCHES. | TITLE         |             |           |
|                                |                                         |                                                |               | 111         |           |

| MODEL           |   | SMITH_RI AIR Inc |                  |
|-----------------|---|------------------|------------------|
| NS AS SOME<br>- | ш | IZES SIMILAR     | TWO PIECE DESIGN |

3/16/16

SPEC\_245.DRW

TEXARKANA, ARKANSAS

P/N

| NOTES:<br>1. SEE SM | DIAMET |
|---------------------|--------|
| 3/4"                |        |

|          |                                                      |           |         |      |            |      |       | LON  | . S  | :          | O     |      | i დ  | · ⊃  | )     |
|----------|------------------------------------------------------|-----------|---------|------|------------|------|-------|------|------|------------|-------|------|------|------|-------|
| SOCKET   | SIZE                                                 | 14/46"    | 0       | 3/4" |            |      |       |      |      |            |       |      |      |      |       |
| HARDWARE | SIZE                                                 | "6 7 "0/6 | 0/0 X O |      | 7/16" x 4" |      |       |      |      | 7/16" x 5" |       |      |      |      |       |
| HARD     | QUANTITY                                             | _         | 2       | _    | 2          | 3    | 4     | _    | 2    | 3          | 4     | 2    | 4    | 9    | 8     |
| ۷        | •                                                    | 3.00      | 00'9    | 3.00 | 00'9       | 00'6 | 12.00 | 3.00 | 00'9 | 00'6       | 12.00 | 3.00 | 00'9 | 00'6 | 12.00 |
| NOMINAL  | NOMINAL<br>PIPE SIZE<br>0.5 - 1.50<br>2 - 5<br>6 - 8 |           | 0 -     |      |            | 7    | N - 0 |      |      |            |       |      |      |      |       |

|        | . SEE SMITH-BLAIR CATALOG FOR AVAILABLE PIPE | DIAMETER AND WIDTH COMBINATIONS AS SOME | COMBINATIONS ARE NOT AVAILABLE |
|--------|----------------------------------------------|-----------------------------------------|--------------------------------|
| VOTES: | . SEE SMITH                                  | DIAMETER                                | COMBINAT                       |